

Arch. Min. Sci. 62 (2017), 1, 13-32

Electronic version (in color) of this paper is available: http://mining.archives.pl

DOI 10.1515/amsc-2017-0002

EBRAHIM GHASEMI\*1, MOHAMMAD ATAEI\*\*, KOUROSH SHAHRIAR\*\*\*

## IMPROVING THE METHOD OF ROOF FALL SUSCEPTIBILITY ASSESSMENT BASED ON FUZZY APPROACH

## UDOSKONALENIE METODY OKREŚLANIA SKŁONNOŚCI STROPU DO ZAWAŁU W OPARCIU O ELEMENTY LOGIKI ROZMYTEJ

Retreat mining is always accompanied by a great amount of accidents and most of them are due to roof fall. Therefore, development of methodologies to evaluate the roof fall susceptibility (RFS) seems essential. Ghasemi et al. (2012) proposed a systematic methodology to assess the roof fall risk during retreat mining based on risk assessment classic approach. The main defect of this method is ignorance of subjective uncertainties due to linguistic input value of some factors, low resolution, fixed weighting, sharp class boundaries, etc. To remove this defection and improve the mentioned method, in this paper, a novel methodology is presented to assess the RFS using fuzzy approach. The application of fuzzy approach provides an effective tool to handle the subjective uncertainties. Furthermore, fuzzy analytical hierarchy process (AHP) is used to structure and prioritize various risk factors and sub-factors during development of this method. This methodology is applied to identify the susceptibility of roof fall occurrence in main panel of Tabas Central Mine (TCM), Iran. The results indicate that this methodology is effective and efficient in assessing RFS.

**Keywords:** Coal mining; Room and pillar; Retreat mining; Roof fall susceptibility (RFS); Analytical hierarchy process (AHP); Risk assessment fuzzy approach

Wybieraniu w kierunku od pola towarzyszy zazwyczaj większa ilość wypadków, większość z nich spowodowana jest zawałem stropu. Dlatego też opracowanie skutecznej metody oceny skłonności stropu do zawału jest kwestią kluczową. Głasemi et al. (2012) zaproponował metodologię określania ryzyka zawału stropu w trakcie prowadzenia prac górniczych w kierunku od pola w oparciu o klasyczne metody oceny ryzyka. Główną wadą tej metody jest to, iż nie uwzględnia ona subiektywnych niepewności na

<sup>\*</sup> DEPARTMENT OF MINING ENGINEERING, ISFAHAN UNIVERSITY OF TECHNOLOGY, ISFAHAN, P.O. BOX 8415683111, IRAN (PREVIOUS AFFILIATION: DEPARTMENT OF MINING, PETROLEUM AND GEOPHYSICS ENGINEERING, SHAHROOD UNIVERSITY OF TECHNOLOGY, SHAHROOD, P.O. BOX 3619995161, IRAN)

<sup>\*\*</sup> DEPARTMENT OF MINING, PETROLEUM AND GEOPHYSICS ENGINEERING, SHAHROOD UNIVERSITY OF TECHNO-LOGY, SHAHROOD, P.O. BOX 3619995161, IRAN

<sup>\*\*\*</sup> DEPARTMENT OF MINING AND METALLURGICAL ENGINEERING, AMIRKABIR UNIVERSITY OF TECHNOLOGY, TEHRAN, P.O. BOX 158754413, IRAN

CORRESPONDING AUTHOR: E-MAIL: e\_ghasemi@cc.iut.ac.ir



poziomie językowym związanych z określaniem wartości wejściowych charakteryzujących czynniki ryzyka, inne niedociągnięcia to niska rozdzielczość metody, stałe przyporządkowania wag, przyjęcie ostrych granic pomiędzy kolejnymi klasami. Aby usunąć te niedociągnięcia i w ten sposób udoskonalić metodę, zaproponowano nowe podejście do określania stabilności stropu wykorzystujące elementy logiki rozmytej. Zastosowanie logiki rozmytej jest efektywnym narzędziem w przypadku niepewności na poziomie językowym. Ponadto podejście bazujące na określeniu hierarchii procesów i wykorzystujące elementy logiki rozmytej zastosować można do określania wagi poszczególnych czynników ryzyka oraz czynników cząstkowych. Opracowaną metodę zastosowano do oceny skłonności stropu do zawału w polu głównym wybierania w kopalni Tabas Central Mine, w Iranie. Uzyskane wyniki potwierdzają skuteczność metody prognozowania stabilności stropu.

Slowa kluczowe: górnictwo węgla, wybieranie filarowo-komorowe, wybieranie w kierunku od pola, podatność stropu na zawał, analityczne badanie hierarchii procesów, ocena ryzyka z wykorzystaniem elementów logiki rozmytej

## 1. Introduction

In underground coal mining, room and pillar is one of the oldest methods used for the extraction of flat and tabular coal seams (Peng, 2008). In this method, a series of rooms are driven in the solid coal using continuous miner and generally Shuttle cars and pillars are formed in the development panels. Pillars are left behind to support the roof and prevent collapse. To increase the utilization of coal resources, the pillars are removed in a later operation (known as retreat mining or pillar recovery). Retreat mining is one of the most hazardous activities because it creates an inherently unstable situation. The process of retreat mining removes the main support for overburden and allows the ground to cave. As a result, the pillar line is an extremely dynamic and highly stressed environment. In other words, the roof at the pillar line is subjected to severe stresses and deformations. Retreat mining accounting for about 10% of all US underground coal production, yet has historically been associated with more than 25% of all roof and rib fall fatalities between 1986 and 1996 (Mark et al., 2003). Furthermore, similar statistics are observed in coal mining of Australia and South Africa (Lind, 2005). During a 14 years period, 1995-2008 in US, there was a total of 112 ground fall (roof and rib) fatalities in bituminous underground coal mines that 21% of total fatalities have occurred during retreat mining (Mark et al., 2009). These statistics and reviews emphasize the need for continuing efforts to reduce roof fall fatalities and injuries. Unfortunately, there are not enough researches about roof fall during retreat mining. One of the most valuable studies in this field is that was performed by Mark et al. (2003). They introduced the risk factors associated with retreat mining for reducing the risk of roof falls. They provided a risk factor checklist which can evaluate the overall level of roof fall risk and possible ways to reduce the roof fall. Similar studies were carried out for reducing roof fall accidents during retreat mining by Mark et al. (2002), Mark and Zelanko (2005), Feddock and Ma (2006). Furthermore, extensive researches have been conducted to control and assess roof fall risk in coal mines but not during retreat mining. Some of these researches have been carried out by Molinda et al. (2000), van der Merve et al. (2001), Deb (2003), Molinda (2003), Duzgun and Einstein (2004), Duzgun (2005), Palei and Das (2008), Shahriar and Bakhtavar (2009), Maiti and Khanzode (2009), Palei and Das (2009), Ghasemi et al. (2013), Razani et al. (2013) and Farid et al. (2013).

Recently, Ghasemi et al. (2012) have carried out a detailed study on roof fall risk in room and pillar coal mines during retreat mining. At first, they identified the major effective parameters on roof fall and explained the role of each one. Then, they presented a systematic method for



roof fall risk assessment using classic approach of risk assessment. In this method a quantifiable value is assigned to roof fall risk based on which the roof fall can be prevented and the safety is improved. Ignorance of subjective uncertainties during the process of risk assessment is the most remarkable limitation of proposed method. These uncertainties originate from the linguistic input value of some parameters, low resolution, fixed weighting, sharp class boundaries, etc. Fuzzy set theory enables a soft approach to account for these uncertainties by allowing the expert to participate in this process. Therefore, in this study a risk assessment fuzzy approach is developed to improve the accuracy and efficiency of classic method. In other words, the main purpose of this paper is to develop a new methodology to assess the RFS during retreat mining in room and pillar coal mines.

Fuzzy approach can be used to represent subjective, vague, linguistic and imprecise data and information effectively. The fuzzy approach was first introduced by Zadeh (1965) and its details can be found in the literatures. Because of ambiguity and vagueness involved in risk analysis, the fuzzy approach has been extensively used in different fields such as software development (Lee, 1996), environmental risk assessment (Sadiq & Husain, 2005), assessment of soil slopes failure (Saboya Jr et al., 2006), bridge risk assessment (Wang & Elhag, 2007), safety management (Dagdeviren & Yuksel, 2008), pipelines safety (Markowski & Mannan, 2009), underground mining method selection (Mikaeil et al., 2009), construction safety (Nieto-Morrote & Ruz-Vila, 2011), offshore risk assessment (Miri Lavasani et al., 2011), and etc. Herein, we report the application of fuzzy approach in assessment of roof fall susceptibility (RFS) for the first time.

#### Methodology 2.

The proposed fuzzy risk assessment approach to determine the roof fall susceptibility (RFS) in room and pillar coal mines during retreat mining is composed of the following steps:

- Step 1: Identification of the factors and sub-factors affecting the roof fall.
- Step 2: Developing the decision model using analytic hierarchy process (AHP) technique based on the factors and sub-factors identified at step 1.
- Step 3: Determination of the local weights of the factors and sub-factors using fuzzy AHP approach.
- Step 4: Calculating the global weights for the sub-factors.
- Step 5: Representing the sub-factors in fuzzy form that is the determination of the linguistic variables for each of sub-factors.
- Step 6: Calculating the RFS index for panel of retreat mining using the global sub-factor weights and linguistic values.
- Step 7: Assessing the RFS index.

Schematic diagram of the proposed fuzzy model for determining and assessing RFS is provided in Fig. 1.

## 2.1. Step 1: Identifying the factors and sub-factors

As mentioned before, Ghasemi et al. (2012) determined the factors and sub-factors affecting roof fall risk during retreat mining. Based on findings of the field investigation, literature review and collected assistant data, they found 15 factors relevant to roof instability. These 15 factors

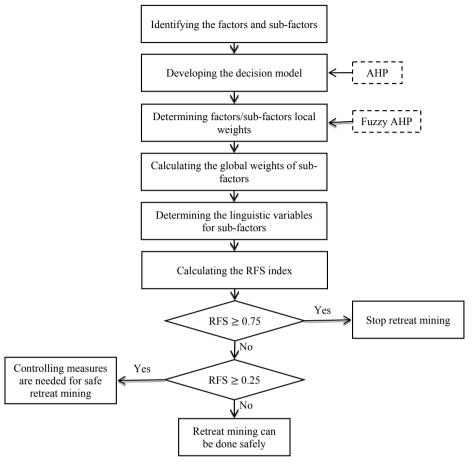


Fig. 1. Schematic diagram of the proposed fuzzy model for determining and assessing RFS

are classified into three groups as geological, design and operational factors. These groups are accepted as factors in this study and the factors belonging to these groups are accepted as subfactors. The sub-factors that are classified as geological, design and operational are given below:

#### Geological factors (A)

- Depth of cover (A1)
- Roof rock quality (A2)
- Floor rock quality (A3)
- Groundwater (A4)
- Overlying massive strata (A5)
- Multiple-seam interaction (A6)

## Design factors (B)

- Panel width (B1)
- Panel uniformity (B2)
- Entry width (B3)



- Pillar design (B4)
- Roof bolting (B5)

### Operational factors (C)

- · Panel age (C1)
- Supplemental support (C2)
- Cut sequence (C3)
- Final stump (C4)

The role of each sub-factor on roof fall can be found in Ghasemi et al. (2012).

# 2.2. Step 2: Developing the decision model (constructing hierarchical structure of factors and sub-factors)

The decision (AHP) model formed by the factors and sub-factors is shown in Fig. 2. Hierarchical structure is composed of three levels. The goal of model is located in the first level (determining sub-factor weights). The factors are located at the second level and the sub-factors related to them are located at the third level.

## 2.3. Step 3: Determining the local weights of factors and sub-factors

Since the effects of different factors and sub-factors on the roof fall are not the same, it is necessary to give a weight to each factor and sub-factor. Each weight represents the importance of specified factor or sub-factor on roof fall occurrence. In this study, the fuzzy AHP approach is used for determining the weights of factors and sub-factors.

## 2.3.1. Fuzzy AHP

The AHP, introduced by Saaty (1980), addresses how to determine the relative importance of a set of activities in a multi-criteria decision problem. The process makes it possible to incorporate judgments on intangible qualitative criteria alongside tangible quantitative criteria. When applying AHP, a hierarchical decision model is constructed by decomposing the decision problem into its decision criteria. The importance and preference of the decision criteria are compared in a pairwise comparison manner with regard to the criterion preceding them in the hierarchy. The use of such pairwise comparison to collect data from the decision maker offers significant advantages. It allows the decision maker to focus on the comparison of just two objects, which makes the observation as free as possible from extraneous influences.

Despite AHP popularity and simplicity in concept, this method is often criticized for its inability to adequately handle the inherent uncertainty and imprecision associated with the mapping of the decision maker's perception to crisp values. In the traditional formulation of the AHP, human's judgments are represented as crisp values. However, in many practical cases the human preference model is uncertain and decision makers might be reluctant or unable to assign crisp values to the comparison judgments. Having to use crisp values is one of the problematic points in the crisp evaluation process. One reason is that decision makers usually feel more confident to give interval judgments rather than expressing their judgments in the form of single numeric values. As some criteria are difficult to measure by crisp values, they are usually neglected during the evaluation. Another reason is mathematical models that are based on crisp values. Thus, these

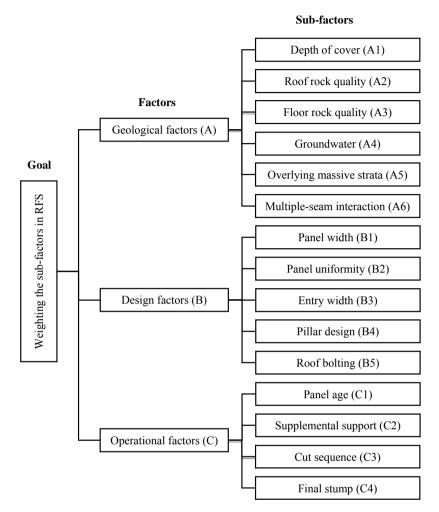


Fig. 2. Hierarchical structure of factors and sub-factors

models cannot deal with decision makers' ambiguities, uncertainties and vagueness which cannot be handled by crisp values. The use of fuzzy set theory allows the decision makers to incorporate unquantifiable information, incomplete information, non-obtainable information and partially ignorant facts into decision model (Zadeh, 1965). As a result, fuzzy AHP and its extensions are developed to solve alternative selection and justification problems. Although fuzzy AHP requires tedious computations, it is capable of capturing a human's appraisal of ambiguity when complex multi-criteria decision making problems are considered (Erensal et al., 2006).

## 2.3.2. Chang's extent analysis method

There are many fuzzy AHP methods proposed by various authors: Van Laarhoven and Pedrycz (1983), Buckley (1985), Chang (1996), Cheng (1997), Deng (1999), Leung and Cao (2000),



and Mikhailov (2004). In this study, we use Chang's (1996) extent analysis method because the steps of this approach are easier than the other fuzzy AHP approaches. This method uses the triangular fuzzy numbers as a pairwise comparison scale for deriving the priorities of factors and sub-factors. The reason for using a triangular fuzzy number is that it is intuitively easy for the decision makers to use and calculate. In addition, modeling using triangular fuzzy numbers has proven to be an effective way for formulating decision problems where the information available is subjective and imprecise. The steps of Chang's (1996) extent analysis approach are as follows: Let  $X = \{x_1, x_2, ..., x_n\}$  be an object set, and  $U = \{u_1, u_2, ..., u_m\}$  be a goal set. According to the method of Chang's extent analysis, each object is taken and extent analysis for each goal,  $g_i$  is performed, respectively. Therefore, m extent analysis values for each object can be obtained, with the following signs:

$$M_{gi}^{1}, M_{gi}^{2}, ..., M_{gi}^{m}$$
  $i = 1, 2, ..., n$  (1)

where all the  $M_{gi}^{j}(j=1,2,...,m)$  are triangular fuzzy numbers. A triangular fuzzy number is denoted simply as (l, m, u). The parameters l, m and u, respectively, denote the smallest possible value, the most promising value, and the largest possible value that describe a fuzzy event.

The steps of Chang's extent analysis can be given as in the following: **Step 1:** The value of fuzzy synthetic extent with respect to the  $i^{th}$  object is defined as:

$$S_{i} = \sum_{j=1}^{m} M_{gi}^{j} \otimes \left[ \sum_{i=1}^{n} \sum_{j=1}^{m} M_{gi}^{j} \right]^{-1}$$
 (2)

where  $\otimes$  denotes the extended multiplication of two fuzzy numbers. In order to obtain  $\sum_{g_i}^{m} M_{g_i}^{j}$ , perform the fuzzy addition of m extent analysis values for a particular matrix such that:

$$\sum_{j=1}^{m} M_{gi}^{j} = \left( \sum_{j=1}^{m} l_{j}, \sum_{j=1}^{m} m_{j}, \sum_{j=1}^{m} u_{j} \right)$$
 (3)

and to obtain  $\left| \sum_{i=1}^{n} \sum_{j=1}^{m} M_{gi}^{j} \right|^{1}$ , perform the fuzzy addition operation of  $M_{gi}^{j} (j = 1, 2, ..., m)$  values such that:

$$\sum_{i=1}^{n} \sum_{j=1}^{m} M_{gi}^{j} = \left( \sum_{i=1}^{n} l_{i}, \sum_{i=1}^{n} m_{i}, \sum_{i=1}^{n} u_{i} \right)$$
(4)

and then compute the inverse of the vector in Eq. (4) such that:

$$\left[\sum_{i=1}^{n}\sum_{j=1}^{m}M_{gi}^{j}\right]^{-1} = \left(\frac{1}{\sum_{i=1}^{n}u_{i}}, \frac{1}{\sum_{i=1}^{n}m_{i}}, \frac{1}{\sum_{i=1}^{n}l_{i}}\right)$$
(5)

**Step 2:** The degree of possibility of  $M_2 = (l_2, m_2, u_2) \ge M_1 = (l_1, m_1, u_1)$  is defined as:

$$V(M_2 \ge M_1) = \sup \left\lceil \min(\mu_{M1}(x), \mu_{M2}(y)) \right\rceil \tag{6}$$

and can be equivalently expressed as follows:

$$V(M_{2} \ge M_{1}) = hgt(M_{1} \cap M_{2}) = \mu_{M2}(d) = \begin{cases} 1, & \text{if } m_{2} \ge m_{1} \\ 0, & \text{if } l_{1} \ge u_{2} \end{cases}$$

$$\frac{l_{1} - u_{2}}{(m_{2} - u_{2}) - (m_{1} - l_{1})}, & \text{otherwise}$$

$$(7)$$

where d is the ordinate of the highest intersection point D between  $\mu_{M_1}$  and  $\mu_{M_2}$  (see Fig. 3). To compare  $M_1$  and  $M_2$ , we need both the values of  $V(M_1 \ge M_2)$  and  $V(M_2 \ge M_1)$ .

**Step 3:** The degree possibility for a convex fuzzy number to be greater than k convex fuzzy numbers  $M_i$  (i=1, 2, ..., k) an be defined by:

$$V(M \ge M_1, M_2, ..., M_k) = \min V(M \ge M_i), \qquad i = 1, 2, ..., k$$
 (8)

**Step 4:** Finally,  $W = (\min V(S_1 \ge S_k), \min V(S_2 \ge S_k), ..., \min V(S_n \ge S_k))^T$  is the weight for k = 1, 2, ...

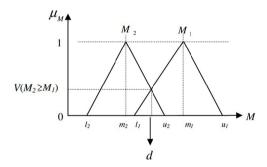


Fig. 3. The intersection between  $M_1$  and  $M_2$ 

## 2.3.3. Local weights of factors and sub-factors

To determine the local weights of factors and sub-factors, at first the pairwise comparison matrices should be constructed. The fuzzy scale that is used for pairwise comparison is given in Table 1 and Fig. 4. This scale is proposed by Kahraman et al. (2006) and used for solving fuzzy decision making problems in the literatures.

The pairwise comparison matrices are formed by the expert team (including mining engineers and ground control experts) based on the scale described above. The pairwise comparison matrix for the factors is presented in Table 2. Fuzzy evaluations are performed in the pairwise



Linguistic scale for importance	Triangular fuzzy scale	Triangular fuzzy reciprocal scale
Just equal	(1, 1, 1)	(1, 1, 1)
Equally important (EI)	(1/2, 1, 3/2)	(2/3, 1, 2)
Weakly more important (WMI)	(1, 3/2, 2)	(1/2, 2/3, 1)
Strongly more important (SMI)	(3/2, 2, 5/2)	(2/5, 1/2, 2/3)
Very strongly more important (VSMI)	(2. 5/2, 3)	(1/3, 2/5, 1/2)
Absolutely more important (AMI)	(5/2, 3, 7/2)	(2/7, 1/3, 2/5)

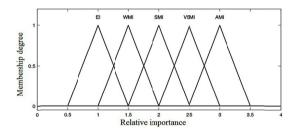


Fig. 4. Linguistic scale for relative importance

comparisons as follows: Geological factors and Operational factors are compared using the question "How important are Geological Factors (A) when it is compared with Operational Factors (C)?" and if the answer is "Strongly more important (SMI)", for this linguistic scale the triangular fuzzy number placed in the relevant cell against it is (3/2, 2, 5/2). All the fuzzy evaluation matrices are produced in the same manner. Local weights of the factors are calculated using the fuzzy comparison values presented in Table 2 through Chang's extent analysis method as follows:

$$S_A = (3.00, 4.00, 5.00) \otimes (1/13.17, 1/9.50, 1/7.23) \approx (0.23, 0.42, 0.69),$$

$$S_B = (2.17, 3.00, 4.50) \otimes (1/13.17, 1/9.50, 1/7.23) \approx (0.17, 0.32, 0.62),$$

$$S_C = (2.06, 2.50, 3.67) \otimes (1/13.17, 1/9.50, 1/7.23) \approx (0.16, 0.26, 0.51)$$

are obtained. Using these vectors:

$$V(S_A \ge S_B) = 1.00, V(S_A \ge S_C) = 1.00,$$
  
 $V(S_B \ge S_A) = 0.79, V(S_B \ge S_C) = 1.00,$   
 $V(S_C \ge S_A) = 0.64, V(S_C \ge S_B) = 0.87$ 

are obtained. Thus the weight vector from Table 2 is calculated as  $W_{Factors} = (0.41, 0.33, 0.26)^T$ . The local weights for the sub-factors are calculated in a similar fashion to the fuzzy evaluation matrices, as shown above. Pairwise comparison matrices for sub-factors are given in Tables 3-5 together with the calculated local weights.

TABLE 2

#### Local weights and pairwise comparison matrix of factors

Factors	A	В	С	Local weight
A	(1, 1, 1)	(1/2, 1, 3/2)	(3/2, 2, 5/2)	0.41
В	(2/3, 1, 2)	(1, 1, 1)	(1/2, 1, 3/2)	0.33
С	(2/5, 1/2, 2/3)	(2/3, 1, 2)	(1, 1, 1)	0.26

TABLE 3 Local weights and pairwise comparison matrix of geological sub-factors

Geological sub-factors	A1	A2	A3	A4	A5	A6	Local weight
A1	(1, 1, 1)	(2/3, 1, 2)	(1, 3/2, 2)	(1, 3/2, 2)	(1, 3/2, 2)	(1/2, 1, 3/2)	0.19
A2	(1/2, 1, 3/2)	(1, 1, 1)	(3/2, 2, 5/2)	(3/2, 2, 5/2)	(1, 3/2, 2)	(1, 3/2, 2)	0.22
A3	(1/2, 2/3, 1)	(2/5, 1/2, 2/3)	(1, 1, 1)	(1/2, 1, 3/2)	(2/3, 1, 2)	(2/3, 1, 2)	0.14
A4	(1/2, 2/3, 1)	(2/5, 1/2, 2/3)	(2/3, 1, 2)	(1, 1, 1)	(1/2, 2/3, 1)	(1/2, 2/3, 1)	0.12
A5	(1/2, 2/3, 1)	(1/2, 2/3, 1)	(1/2, 1, 3/2)	(1, 3/2, 2)	(1, 1, 1)	(2/3, 1, 2)	0.16
A6	(2/3, 1, 2)	(1/2, 2/3, 1)	(1/2, 1, 3/2)	(1, 3/2, 2)	(1/2, 1, 3/2)	(1, 1, 1)	0.17

TABLE 4 Local weights and pairwise comparison matrix of design sub-factors

Design sub-factors	B1	B2	В3	B4	В5	Local weight
B1	(1, 1, 1)	(1/2, 1, 3/2)	(1/2, 2/3, 1)	(2/3, 1, 2)	(1/2, 2/3, 1)	0.17
B2	(2/3, 1, 2)	(1, 1, 1)	(1/3, 2/5, 1/2)	(1/2, 2/3, 1)	(2/5, 1/2, 2/3)	0.13
В3	(1, 3/2, 2)	(2.5/2,3)	(1, 1, 1)	(1/2, 1, 3/2)	(1/2, 1, 3/2)	0.25
B4	(1/2, 1, 3/2)	(1, 3/2, 2)	(2/3, 1, 2)	(1, 1, 1)	(2/3, 1, 2)	0.21
B5	(1, 3/2, 2)	(3/2, 2, 5/2)	(2/3, 1, 2)	(1/2, 1, 3/2)	(1, 1, 1)	0.24

TABLE 5 Local weights and pairwise comparison matrix of operational sub-factors

Operational sub-factors	C1	C2	С3	C4	Local weight
C1	(1, 1, 1)	(1/2, 2/3, 1)	(1/2, 2/3, 1)	(2/5, 1/2, 2/3)	0.16
C2	(1, 3/2, 2)	(1, 1, 1)	(1/2, 1, 3/2)	(2/3, 1, 2)	0.27
C3	(1, 3/2, 2)	(2/3, 1, 2)	(1, 1, 1)	(2/3, 1, 2)	0.28
C4	(3/2, 2, 5/2)	(1/2, 1, 3/2)	(1/2, 1, 3/2)	(1, 1, 1)	0.29

## 2.4. Step 4: Calculating the global weights of sub-factors

Using local weights of the factors and sub-factors, global weights for the sub-factors are calculated in this step. Global sub-factor weights are computed by multiplying local weight of the sub-factor with the local weight of the factor in which it belongs. Computed global weights for sub-factors are shown in Table 6. According to the global sub-factor weights, shown in Table 6,



the five most important sub-factors which can cause roof fall are roof rock quality (A2), entry width (B3), roof bolting (B5), depth of cover (A1), and final stump (C4).

TABLE 6 Computed global weights for sub-factors

Factor and local weight	Sub-factor	Local weight	Global weight
	Depth of cover (A1)	0.19	0.08
	Roof rock quality (A2)	0.22	0.09
Geological factors	Floor rock quality (A3)	0.14	0.06
(A)(0.41)	Groundwater (A4)	0.12	0.05
	Overlying massive strata (A5)	0.16	0.06
	Multiple-seam interaction (A6)	0.17	0.07
	Panel width (B1)	0.17	0.06
Davis or Continu	Panel uniformity (B2)	0.13	0.04
Design factors (B) (0.33)	Entry width (B3)	0.25	0.08
(B) (0.33)	Pillar design (B4)	0.21	0.07
	Roof bolting (B5)	0.24	0.08
	Panel age (C1)	0.16	0.04
Operational factors	Supplemental support (C2)	0.27	0.07
(C) (0.26)	Cut sequence (C3)	0.28	0.07
	Final stump (C4)	0.29	0.08

## 2.5. Step 5: Determination the linguistic variables for sub-factors

Sub-factors based on their natures can be divided into two categories: continuous and discrete. In order to determine the linguistic variables for continuous sub-factors, the fuzzy approach is applied. To achieve this, the trapezoidal and triangular membership functions are used because of simplicity and computational efficiency. Furthermore, the discrete sub-factors are described in linguistic form using classic approach. Depth of cover, roof rock quality, floor rock quality, entry width, pillar design, roof bolting, and panel age are continuous sub-factors and their linguistic variables are indicated in Figs. 5-11, respectively. Furthermore, Table 7 shows the linguistic variables, their linguistic values and associated parameters for each continuous sub-factor. Groundwater, overlying massive strata, multiple-seam interaction, panel width, panel uniformity, supplemental support, cut sequence, and final stump are discrete parameters, which

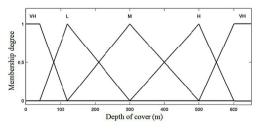


Fig. 5. Representation of linguistic variables for depth of cover

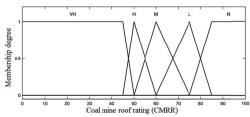


Fig. 6. Representation of linguistic variables for roof rock quality



their linguistic variables are shown in Tables 8-15. As can be seen in this stage, five linguistic variables (negligible (N), low (L), medium (M), high (H) and very high (VH)) are used and the mean of fuzzy number (FN) related with these variables are shown in Table 16.

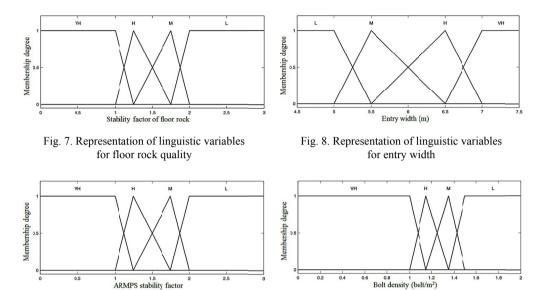


Fig. 9. Representation of linguistic variables for pillar design

Fig. 10. Representation of linguistic variables for roof bolting

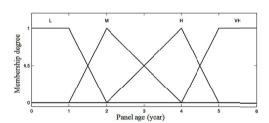


Fig. 11. Representation of linguistic variables for panel age

TABLE 7 Representation of linguistic variables and their parameters for continuous sub-factors

Sub-factor	Linguistic variable	Type of membership function	Parameters
1	2	3	4
	Very high	Trapezoidal	[0 0 40 120]
	Low	Triangular	[40 120 300]
Depth of cover	Medium	Triangular	[120 300 500]
	High	Triangular	[300 500 600]
	Very high	Trapezoidal	[500 600 650 650]



1	2	3	4
	Very high	Trapezoidal	[0 0 45 50]
	High	Triangular	[45 50 60]
Roof rock quality	Medium	Triangular	[50 60 75]
	Low	Triangular	[60 75 85]
	Negligible	Trapezoidal	[75 85 100 100]
	Very high	Trapezoidal	[0 0 1 1.25]
Elean meals quality	High	Triangular	[1 1.25 1.75]
Floor rock quality	Medium	Triangular	[1.25 1.75 2]
	Low	Trapezoidal	[1.75 2 3 3]
	Low	Trapezoidal	[4.5 4.5 5 5.5]
F4	Medium	Triangular	[5 5.5 6.5]
Entry width	High	Triangular	[5.5 6.5 7]
	Very high	Trapezoidal	[6.5 7 7.5 7.5]
	Very high	Trapezoidal	[0 0 1 1.25]
Pillar design	High	Triangular	[1 1.25 1.75]
Piliai design	Medium	Triangular	[1.25 1.75 2]
	Low	Trapezoidal	[1.75 2 3 3]
	Very high	Trapezoidal	[0 0 1 1.15]
Doof holting	High	Triangular	[1 1.15 1.35]
Roof bolting	Medium	Triangular	[1.15 1.35 1.5]
	Low	Trapezoidal	[1.35 1.5 2 2]
	Low	Trapezoidal	[0 0 1 2]
Danal and	Medium	Triangular	[1 2 4]
Panel age	High	Triangular	[2 4 5]
	Very high	Trapezoidal	[4 5 6 6]

# Representation of linguistic variables for groundwater condition

Groundwater condition	Linguistic variable
Completely dry roof	N
Damp	L
Wet	M
Dripping	Н
Flowing	VH

TABLE 9

TABLE 8

## Representation of linguistic variables for overlying massive strata

Overlying massive strata/D	Linguistic variable	
Not present	N	
Present/Less than 20 m	L	
Present/More than 20 m	Н	
D – Distance from the coal seam		

## Representation of linguistic variables for multiple-seam interaction

TABLE 10

Multiple-seam interaction/Interburden thickness	Linguistic variable	
Not present	N	
Present/Less than 10 h	VH	
Present/Between 10h and 24 h	Н	
Present/Between 24h and 60 h	M	
Present/More than 60 h	L	
h – Thickness of the coal seam		

TABLE 11

## Representation of linguistic variables for panel type

Panel type	Linguistic variable
Sub-critical	L
Critical	M
Super-critical	Н

TABLE 12

#### Representation of linguistic variables for panel uniformity

Panel uniformity	Linguistic variable	
Uniform	L	
Partly uniform	M	
Non-uniform	Н	

TABLE 13

## Representation of linguistic variables for supplemental support

Supplemental support	Linguistic variable	
Mobile roof support	L	
Timber post	VH	

TABLE 14

## Representation of linguistic variables for cut sequence

Cut sequence	Linguistic variable	
Outside lift	L	
Left-right	M	
Other sequence	Н	

TABLE 15

## Representation of linguistic variables for final stump

Final stump	Linguistic variable	
Proper	L	
Improper	VH	

Linguistic variables and mean of fuzzy numbers

Linguistic variable	The mean of fuzzy number (FN)		
Negligible (N)	0		
Low (L)	0.25		
Medium (M)	0.5		
High (H)	0.75		
Very high (VH)	1		

## 2.6. Step 6: Calculating the RFS index

The RFS index can be calculated using sub-factor global weights and linguistic values. To achieve this purpose, the following equations are applied. Based on Eq. (9), the RFS index can be calculated for each individual sub-factor, whereas the Eq. (10) calculates the RFS index based on all sub-factors.

$$RFS_i = GW_i \times \sum_{j=1}^{2} (MD_j \times FN_j)$$
(9)

$$RFS = \sum_{i=1}^{15} RFS_i \tag{10}$$

where  $RFS_i$  and  $GW_i$  are the RFS index and global weight for the  $i^{th}$  sub-factor, respectively. MD is the membership degree (membership degree is an indication of certainty with which a sub-factor belongs to a certain linguistic variable), FN is the mean of fuzzy number and is determined based on Table 16. The parameter j can be 1 or 2, and this number shows that each sub-factor belongs to one or two linguistic variables.

In the following, two examples are presented to explain how to use these equations.

Example 1 (continuous variable): suppose the depth of cover is 85 meter. Based on Fig. 4, this depth of cover belongs to low linguistic variable with the membership degree of 0.56 and it belongs to very high linguistic variable with the membership degree of 0.44. Now, using the following equation, the RFS index can be calculated for the depth of cover as a sub-factor.

$$RFS_{A1} = 0.08 \times [(0.56 \times 0.25) + (0.44 * 1)] = 0.05$$
 (11)

*Example 2 (discrete variable):* suppose the roof of panel is wet. Based on Table 8, this groundwater condition belongs to medium linguistic variable with the membership degree of 1. Now, using the following equation, the RFS index can be calculated for the groundwater sub-factor.

$$RFS_{44} = 0.05 \times (1 \times 0.5) = 0.03$$
 (12)



## 2.7. Step 7: Assessing the RFS index

The value of RFS index is between 0 and 1. When this value approaches 0, the roof fall risk is negligible and when the RFS value approaches 1, the roof fall susceptibility increases. In order to assess the RFS index more accurately, an upper limit (UL) and a lower limit (LM) are determined for the RFS index according to the structure of proposed model. The upper limit and lower limit are identified as 0.75 and 0.25, respectively. Computed RFS index from previous step is compared to the upper and lower limits. Depending on the comparison results, the following decisions are made:

- If RFS  $\geq$  0.75, then the retreat mining should be stopped, because roof fall risk is high.
- If 0.25 ≤ RFS < 0.75, the controlling measures are needed to ensure safe retreat mining.

It should be noted that amongst roof fall susceptibility factors, geological factors cannot be changed and are uncontrollable. Design parameters are controllable but these parameters should be considered in design stage of mine. Operational parameters are also controllable and good selection of these parameters prior to retreat mining results in reduction of roof fall risk. Thus, the most practical measures to reduce the RFS index are proper selection of design factors (in designing stage of mine) and operational factors (prior to retreat mining).

If RFS < 0.25, then the retreat mining can be done safely.

#### A practical application of proposed model 3.

The proposed model of evaluating RFS is put into practice in the main panel of Tabas Central Mine (TCM). TCM is the only room and pillar coal mine in Iran which is located in Parvadeh 1 region in Tabas coalfield. This mine is placed in a desert area approximately 85 km south of Tabas town in Yazd province in the mid-eastern part of Iran. TCM is the first mechanized room and pillar mine in Iran whose reserves are 6 million tons of coking coal. The detailed information about TCM is available in the literatures (Ghasemi et al., 2010, 2012), but a summary of essential data for RFS calculation in main panel of TCM is shown in Table 17. As can be seen, three sub-factors that is supplemental support, cut sequence and final stump are unknown because the retreat mining has not been done, yet. According to Tables 13-15, each of these sub-factors has 2, 3, 2 subcategories, respectively. As a result, there are 12 various scenarios for implementation of retreat mining in this panel. The RFS value for each scenario is calculated using Eqs. (9) and (10) and is presented in Table 18. For example, for the scenario number 1 and 12, the RFS is computed on the basis of Eqs. (13) and (14):

$$RFS_{S1} = 0.08 \times \left[ (0.56 \times 0.25) + (0.44 \times 1) \right] + 0.09 \times (1 \times 1) + \\ +0.06 \times \left[ (0.84 \times 0.75) + (0.16 \times 1) \right] + 0.05 \times (1 \times 0.5) + 0.06 \times (1 \times 0) + \\ +0.07 \times (1 \times 0) + 0.06 \times (1 \times 0.75) + 0.04 \times (1 \times 0.25) + 0.08 \times (1 \times 0.25) + \\ +0.07 \times (1 \times 0.25) + 0.08 \times \left[ (0.73 \times 0.75) + (0.27 \times 1) \right] + 0.04 \times (1 \times 1) + \\ +0.07 \times (1 \times 0.25) + 0.07 \times (1 \times 0.25) + 0.08 \times (1 \times 0.25) = 0.46$$

$$(13)$$

TABLE 17

$$RFS_{S12} = 0.08 \times \left[ (0.56 \times 0.25) + (0.44 \times 1) \right] + 0.09 \times (1 \times 1) + \\ +0.06 \times \left[ (0.84 \times 0.75) + (0.16 \times 1) \right] + 0.05 \times (1 \times 0.5) + 0.06 \times (1 \times 0) + \\ +0.07 \times (1 \times 0) + 0.06 \times (1 \times 0.75) + 0.04 \times (1 \times 0.25) + 0.08 \times (1 \times 0.25) + \\ +0.07 \times (1 \times 0.25) + 0.08 \times \left[ (0.73 \times 0.75) + (0.27 \times 1) \right] + 0.04 \times (1 \times 1) + \\ +0.07 \times (1 \times 1) + 0.07 \times (1 \times 0.75) + 0.08 \times (1 \times 1) = 0.61$$

$$(14)$$

Essential data for RFS calculation in main panel of TCM

Sub-factor	Value			
Depth of cover	85 m			
Coal mine roof rating (CMRR)	37			
Stability factor of floor rock	1.21			
Groundwater condition	Wet roof			
Overlying massive strata	Not present			
Multiple-seam interaction	Not present			
Panel type	Super-critical			
Panel uniformity	Uniform			
Entry width	4.5 m			
ARMPS stability factor	3.15			
Bolt density	1.11 bolt/m <sup>2</sup>			
Panel age	More than 5 years			
Supplemental support	Unknown			
Cut sequence	Unknown			
Final stump	Unknown			

TABLE 18 RFS index for various scenarios of retreat mining in main panel of TCM

Scenario No.	Supplemental support	Cut sequence	Final stump	RFS
S1	Mobile roof support	Outside lift	Proper	0.46
S2	Mobile roof support	Left-right	Proper	0.48
S3	Mobile roof support	Other sequence	Proper	0.50
S4	Mobile roof support	Outside lift	Improper	0.52
S5	Mobile roof support	Left-right	Improper	0.54
S6	Mobile roof support	Other sequence	Improper	0.56
S7	Timber post	Outside lift	Proper	0.51
S8	Timber post	Left-right	Proper	0.53
S9	Timber post	Other sequence	Proper	0.55
S10	Timber post	Outside lift	Improper	0.57
S11	Timber post	Left-right	Improper	0.59
S12	Timber post	Other sequence	Improper	0.61

As can be seen, the RFS value for all scenarios is between upper limit (UL) and lower limit (LL), so controlling measures are needed to ensure safe retreat mining. Based on panel condi-



tions and investigating sub-factors, the most important controlling measures that can be done are as follows:

- 1. Installation of new roof bolts prior to retreat mining especially in intersections because the old age of panel reduces the performance of roof and installed roof bolts.
- 2. Leaving final stump with proper size because of poor roof quality and super-critical width of panel. To find out the proper size of final stump, there are guidelines in the literatures based on detailed rock mechanic analysis of retreat mining experience (Mark & Zelanko, 2001).
- 3. Using mobile roof support (MRS) as supplemental support during retreat mining. Nowadays, using MRS is recommended strongly because using timber posts as pillar line supports has many disadvantages and the most important is that timber posts are passive supports and roof convergence would be small (Chase et al., 1997). Statistics in US coal mines showed that a miner on a timber panel is exposed to fatality 1.7 times more than a miner protected by MRSs (Mark & Zelanko, 2005). Furthermore, field observation revealed that the MRS reduces the roof-floor convergence (Maleki, 2008).
- 4. Pillar extraction using left-right method. In general, outside lift is used when the width of pillars is 10 m or less, and left-right methods are used when the pillars are too wide to be extracted completely from one side. As the width of pillars in main panel of TCM is 15.5 m, the left-right cut sequence is recommended.
- 5. Assessing the moisture sensitivity of roof rocks because the roof of main panel of TCM in the worst condition is wet. Moisture sensitivity of roof rocks can cause high numbers of roof falls in coal mines. If moisture sensitivity is detected, there are several engineering controls which can aid in the safe recovery of the coal. These controls include screen, sealants, increased support density, leaving top coal, removing moisture sensitive roof rock, narrower entries, shorter panel life, rib meshing, and conditioning the air (Klemetti & Molinda, 2009).

TCM managers and engineers can apply these precautious measures to reduce the susceptibility of roof fall occurrence during retreat mining and improve the safety of this operation.

## 4. Conclusions

The application of risk assessment classic approach may not give satisfactory results where high level of subjective uncertainty exists in the risk assessment process. It is therefore essential to develop new risk assessment methods where classic methods cannot be efficiently applied. To handle these uncertainties successfully, the fuzzy approach is a versatile and efficient tool. Therefore, this paper presents a novel model to evaluate the roof fall susceptibility during retreat mining using risk assessment fuzzy approach. The model provides a simple and effective mechanism for modeling risk assessment problems involving subjective uncertainties. This model is based on determining the most important factors and sub-factors that may cause roof fall. In this study, fuzzy AHP method was used to determine the importance degree of factors and sub-factors in the model. Chang's extent analysis method used in this paper has proved to be simpler, less time consuming and having less computational expense compared to other existing fuzzy AHP methods. To illustrate how the approach works, a problem on roof fall susceptibility assessment in main panel of TCM has been presented. The developed methodology is applicable to the general fuzzy risk assessment problem where a ranking of risks is required.



## References

- Buckley J.J., 1985. Fuzzy hierarchical analysis. Fuzzy Sets and Systems, Vol. 17, p. 233-247.
- Chang D.Y., 1996. Applications of the extent analysis method on fuzzy AHP. European Journal of Operational Research, Vol. 95, p. 649-655.
- Chase F.E., McComas A., Mark C., Goble C.D., 1997. Retreat mining with mobile roof supports. Proceedings of the new technology for ground control in retreat mining. US Department of Health and Human Services, Centers for Disease Control and Prevention, National Institute for Occupational Safety and Health, NIOSH Publication No. 9446, p. 74-88.
- Cheng C.H., 1997. Evaluating naval tactical missile systems by fuzzy AHP based on the grade value of membership function. European Journal of Operational Research, Vol. 96, p. 343-350.
- Dagdeviren M., Yuksel I., 2008. Developing a fuzzy analytic hierarchy process (AHP) model for behavior-based safety management. Information Sciences, Vol. 178, p. 1717-1733.
- Deb D., 2003. Analysis of coal mine roof fall rate using fuzzy reasoning techniques. International Journal of Rock Mechanics and Mining Sciences, Vol. 40, p. 251-257.
- Deng H., 1999. *Multicriteria analysis with fuzzy pairwise comparison*. International Journal of Approximate Reasoning, Vol. 21, p. 215-231.
- Duzgun H.S.B., 2005. Analysis of roof fall hazards and risk assessment for Zanguldak coal basin underground mines. International Journal of Coal Geology, Vol. 64, p. 104-115.
- Duzgun H.S.B., Einstein H.H., 2004. Assessment and management of roof fall risks in underground coal mines. Safety Science, Vol. 42, p. 23-41.
- Erensal Y.C., Ozcan T., Demircan M.L., 2006. Determining key capabilities in technology management using fuzzy analytic hierarchy process: a case study of Turkey. Information Sciences, Vol. 176, p. 2755-2770.
- Farid M., Hossein Abadi M.M., Yazdani-Chamzini A., Yakhchali S.H., Basiri M.H., 2013. Developing a new model based on neuro-fuzzy system for predicting roof fall in coal mines. Neural Computing and Applications, Vol. 23, p. 129-137.
- Feddock J.E., Ma J., 2006. Safety: a review and evaluation of current retreat mining practice in Kentucky. Proceedings of the 25th international conference on ground control in mining, Morgantown, West Virginia University, USA, p. 366-373.
- Ghasemi E., Ataei M., 2013. Application of fuzzy logic for predicting roof fall rate in coal mines. Neural Computing and Applications, Vol. 22, p. 311-321.
- Ghasemi E., Ataei M., Shahriar K., Sereshki F., Jalali S.E., Ramazanzadeh A., 2012. Assessment of roof fall risk during retreat mining in room and pillar coal mines. International Journal of Rock Mechnics and Mining Sciences, Vol. 54, p. 80-89.
- Ghasemi E., Shahriar K., Sharifzadeh M., Hashemolhosseini H., 2010. Quantifying the uncertainty of pillar safety factor by Monte Carlo simulation- a case study. Archives of Mining Sciences, Vol. 55, p. 623-635.
- Kahraman C., Ertay T., Buyukozkan G., 2006. A fuzzy optimization model for QFD planning process using analytic network approach. European Journal of Operational Research, Vol. 171, p. 390-411.
- Klemetti T., Molinda G.M., 2009. Comparative analysis of moisture sensitivity index test for coal mine roof. SME annual meeting and exhibit. Society for Mining, Metallurgy and Exploration Inc, preprint 09-068, p. 1-5.
- Lee H.M., 1996. Applying fuzzy set theory to evaluate the rate of aggregative risk in software development. Fuzzy Sets and Systems, Vol. 79, p. 323-336.
- Leung L.C., Cao D., 2000. On consistency and ranking of alternatives in fuzzy AHP. European Journal of Operational Research, Vol. 124, p. 102-113.
- Lind G.H., 2005. Risk management coal pillar extraction in South Africa. International Journal of Surface Mining Reclamation and Environment, Vol. 19, p. 218-233.
- Maiti J., Khanzode V.V., 2009. Development of a relative risk model for roof and side fall fatal accidents in underground coal mines in India. Safety Science, Vol. 47, p. 1068-1076.
- Maleki H., 2008. Towards the development of integrated monitoring system for retreat mining operations. Journal of Coal Science and Engineering, Vol. 14, p. 477-484.
- Mark C., Chase F.E., Pappas D.M., 2003. *Reducing the risk of ground falls during pillar recovery*. SME Transactions, Vol. 314, p. 153-160.



- Mark C., Karabin G., Zelanko J.C., Hoch M.T., Chase F.E., 2002. Evaluation of pillar recovery in southern West Virginia. Proceedings of the 21st international conference on ground control in mining, Morgantown, West Virginia University, USA, p. 81-89.
- Mark C., Pappas D.M., Barczak T.M., 2009. Current trends in reducing ground fall accidents in US coal mines. Mining Engineering, Vol. 63, p. 60-65.
- Mark C., Zelanko J.C., 2001. Sizing of final stumps for safer pillar extraction. Proceedings of the 20th international conference on ground control in mining, Morgantown, West Virginia University, USA, p. 59-66.
- Mark C., Zelanko J.C., 2005. Reducing roof fall accidents on retreat mining sections. Coal Age, Vol. 110, p. 26-31.
- Markowski A.S., Mannan M.S., 2009. Fuzzy logic for piping risk assessment (pfLOPA). Journal of Loss Prevention in the Process Industries, Vol. 22, p. 921-927.
- Mikaeil R., Naghadehi M.Z., Ataei M., Khalokakaie R., 2009. A decision support system using fuzzy analytical hierarchy process (FAHP) and TOPSIS approaches for selection of the optimum underground mining method. Arch. Min. Sci. **54**, 349-368.
- Mikhailov L., 2004. A fuzzy approach to deriving priorities from interval pairwise comparison judgments. European Journal of Operational Research, Vol. 159, p. 687-704.
- Miri Lavasani S.M., Yang Z., Finlay J., Wang J., 2011. Fuzzy risk assessment of oil and gas offshore wells. Process Safety and Environmental Protection, Vol. 89, p. 277-294.
- Molinda G.M., 2003. Geologic hazards and roof stability in coal mines. US Department of Health and Human Services, Center for Disease Control and Prevention, National Institute for Occupational Safety and Health, NIOSH Publication No. 9466.
- Molinda G.M., Mark C., Dolinar D., 2000. Assessing coal mine roof stability through roof fall analysis. In: Proceedings of the new technology for coal mine roof support. US Department of Health and Human Services, Centers for Disease Control and Prevention, National Institute for Occupational Safety and Health, NIOSH Publication No. 9453, p. 53-72.
- Nieto-Morrote A., Ruz-Vila F., 2011. A fuzzy approach to construction project risk assessment. International Journal of Project Management, Vol. 29, p. 220-231.
- Palei S.K., Das S.K., 2008. Sensitivity analysis of support safety factor for predicting the effects of contributing parameters on roof falls in underground coal mines. International Journal of Coal Geology, Vol. 75, p. 241-247.
- Palei S.K., Das S.K., 2009. Logistic regression model for prediction of roof fall risks in bord and pillar workings in coal mines: an approach. Safety Science, Vol. 47, p. 88-96.
- Peng S.S., 2008. Coal mine ground control. Published by Syd S. Peng, Department of Mining Engineering, College of Engineering and Mineral Resources, Morgantown, West Virginia University, USA.
- Razani M., Yazdani-Chamzini A., Yakhchali S.H., 2013. A novel fuzzy inference system for predicting roof fall rate in underground coal mines. Safety Science, Vol. 55, p. 26-33.
- Saaty T.L., 1980. The analytic hierarchy process. Mcgraw-Hill, New York.
- Saboya Jr F., Alves M.G., Pinto W.D., 2006. Assessment of failure susceptibility of soil slops using fuzzy logic. Engineering Geology, Vol. 86, p. 211-224.
- Sadiq R., Husain T., 2005. A fuzzy-based methodology for an aggregative environmental risk assessment: a case study of drilling waste. Environmental Modelling and Software, Vol. 20, p. 33-46.
- Shahriar K., Bakhtavar E., 2009. Geotechnical risks in underground coal mines. Journal of Applied Sciences, Vol. 9, p. 2137-2143.
- van der Merwe J.N., van Vuuren J.J., Butcher R., Canbulat I., 2001. Causes of falls of roof in South African collieries. Safety in Mines Research Advisory Committee (SIMRAC). Final Project Report, Report No. COL613.
- Van Laarhoven P.J.M., Pedrycz W., 1983. A fuzzy extension of Saaty's priority theory. Fuzzy Sets and Systems, Vol. 11, p. 229-241.
- Wang Y., Elhag T., 2007. A fuzzy group decision making approach for bridge risk assessment. Computers and Industrial Engineering, Vol. 53, p. 137-148.
- Zadeh L.A., 1965. Fuzzy sets. Information and Control, Vol. 8, p. 338-353.