ARCHIVES	OF	ENVIE	RONMENTAL	PROTECTION
vol. 36	no	. 2	pp. 91 - 104	2010

PL ISSN 0324-8461

© Copyright by Institute of Envionmental Engineering of the Polish Academy of Sciences, Zabrze, Poland 2010

VARIABILITY OF NITROGEN AND PHOSPHORUS CONCENTRATION AND THE NET PRIMARY PRODUCTION OF *VACCINIUM VITIS-IDAEA* L. AND *VACCINIUM MYRTILLUS* L. IN CHOSEN WOODLAND ECOSYSTEMS OF THE SŁOWIŃSKI NATIONAL PARK

AGNIESZKA PARZYCH^{1*}, ZBIGNIEW SOBISZ², JAN TROJANOWSKI¹

¹Pomeranian Academy, Institute of Biology and Environmental Protection, Environmental Chemistry Research Unit ul. Arciszewskiego 22, 76-200 Słupsk, Poland,

² Pomeranian Academy, Institute of Biology and Environmental Protection, Botany and Genetics Research Unit ul. Arciszewskiego 22, 76-200 Słupsk, Poland,

*Corresponding author e-mail: parzycha1@op.pl

COMMUNICATION

Keywords: Nitrogen, phosphorus, N:P, C:N, C:P, net primary production, bilberry, crowberry.

Abstract: Vaccinio uliginosi-Betuletum pubescentis and Empetro nigri-Pinetum are characteristic of their diverse frequency and density Vaccinium vitis-idaea L. and Vaccinium myrtillus L. on the forest floor. The examined berry under-shrubs show differences in content of nitrogen and phosphorous compounds and the volume of the over-ground net primary production. An average content of the examined biogenes in leaves of the bilberry (Vaccinium myrtillus) within the area of the Slowiński National Park was 1.311% N, 0.102% P and 40.8% C in Vaccinio uliginosi-Betuletum pubescentis and 1.159% N, 0.095% P and 38.7% C in Empetro nigri-Pinetum. Red bilberry leaves are thought to contain nitrogen, phosphorus and carbon in such propotions: 1.083% N, 0.097% P and 44.70% C in Vaccinio uliginosi-Betuletum pubescentis of nitrogen and phosphorus in sprouts of the examined species of berries shows a positive correlation of nitrogen and phosphorus in sprouts of the examined species of berries shows a positive correlation of those elements. The over-ground net primary production of Vaccinium myrtillus is 534.905 kg/ha in Vaccinio uliginosi-Betuletum pubescentis and 216.594 kg/ha within the coastal crowberry coniferous forest. Vaccinium vitis-idaea in Empetro nigri-Pinetum reaches 155.283 kg/ha of over-ground net primary production and only 113.220 kg/ha in Vaccinio uliginosi-Betuletum pubescentis.

INTRODUCTION

Nitrogen and phosphorus belong to more important elements among nutrients on which the growth of plants depends in the forest ecosystems [6, 9, 13, 20, 52]. Seasonal variability of the environment and variability of plants requirements during their life span decide on dynamic character of the plant – environment relations. Intake of most elements by plants is a metabolically regulated process [8, 42] and their concentration is connected with the processes of growth and aging occurring in them [28, 34]. The humus of forest soils constitutes a source of nutritional (biogenic) elements for plants [12, 28, 39].

Many factors, such as air and soil humidity, availability of nutrients [17] rainfall as well as character of vegetation have impact on concentration of mineral components in plants. Scarcity of soil humidity strongly enhances the nitrogen content in leaves, and with increasing soil humidity, the content of nitrogen and phosphorus usually decreases [54]. Intake of ammonium, nitrate and phosphorous ions by plants is differentiated during a vegetation season, and their rise strictly dependent on biomass, is a result of a photosynthesis and assimilation of NH_4^+ and NO_3^- ions from the subsoil [45]. The volume of chemical components in leaves of bilberry (Vaccinium myrtillus L.), as in the red bilberry (Vaccinium vitis-idaea L.), is connected with phenological stages of plants development [20]. The status of mineral nutrition of plants depends not only on concentration of particular mineral components, but also on mutual balance between them [5]. Analysis of quantitative proportions between individual elements both in the soil and in the plants, can be the evidence, among others, of the status of their nutrition [7], regularity of the course of physiological processes in a plant [34] and indirectly, of its health status [47]. Changeable environmental conditions disable maintenance of optimum C:N proportion in plants. Plants use a big volume of nutritional ingredients included in the soil. Availability of these components is a main factor which controls biomass production and stability of ecosystems [48]. Increase of biomass production depends especially on the fecundity of forest community [49], the structure of the undercover, the role of a given species in the ecosystem [30], and rapidity of biogenes in soil and plant tissues [8]. In the undercover of pinewoods and mixed woods, the bilberry is a dominant species. In Vaccinio myrtilli-*Pinetum,* it reaches ecological optimum, which is the biggest frequency, density, biomass, production and intake surface of the leaves [30]. Nearly in all forest communities Vaccinium myrtillus returns large volumes of potassium, calcium, magnesium, manganese and iron to soil surface along with fallen leaves, which enriches the habitat with elements vital for adequate functioning of forest ecosystems. Vaccinium vitis-idaea populations, in comparison to other species of the kind, are characteristic of the highest phenological diversity [15] and only in some complexes they undergo annual, full developmental cycle. Vaccinium vitis-idaea most often appears in fresh coniferous forest (Vaccinio myrtilli-Pinetum), and the highest coverage ratio is reached in the coastal crowberry coniferous forest (Empetro nigri-Pinetum) [23].

The objectives of this paper are:

- systematic measurement of concentration of nitrogen and phosphorous compounds (inorganic and total form) in leaves, stems and fruit of *Vaccinium myrtillus* and *Vaccinium vitis-idaea* in two different forest ecosystems of the Słowiński National Park in the period of 2002–2005,
- 2. comparison of variability concentration of N and P in the shoots of bilberry and cowberry in researched forest ecosystems,
- 3. comparison of their frequency, density and the volume of over-ground net primary production.

MATERIAL AND METHODS

Sampling sites

The research was held at the Słowiński National Park situated in northern Poland, in a region affected by the Baltic Sea. The research areas are situated 1.5 km from the coastal

93

line of the Baltic Sea, along the road running from the Smoldziński Forest to Czołpino, at a distance of 600 m one from the other. Location of the sampling sites and their surround-ings with more detailed characteristics in presented in Figure 1.

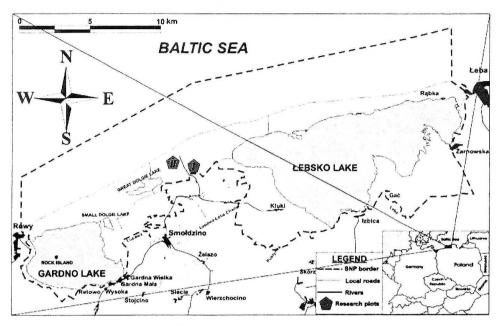


Fig. 1. Situation plan of the Słowiński National Park; locations of the study sites: 1 – research plot I (*Vu-Bp*), II – research plot II (*En-P*)

The research was held in two separate forest complexes of SNP: *Vaccinio uliginosi-Betuletum pubescentis*, Libbert 1933 and in *Empetro nigri-Pinetum*, (Libb. et Siss. 1939 n.n.) Wojt. 1964. *Vaccinio uliginosi-Betuletum pubescentis (Vu-Bp)* covers the Podzol Soil developed on the fossil peat soil, and *Empetro nigri-Pinetum (En-P)* covers poor barren Podzol Soil. The forest stand of the examined forest areas is diverse as to species and age. *Vu-Bp* is a loose pine and birch forest stand of 18–19 m in height. Contribution of the 60 year old common pine (*Pinus sylvestris* L.) to the forest stand is 25% (128 trees), and the 47 year old downy birch (*Betula pubescens*) 75% (392 trees). *En-P* with 715 trees is covered by a 140 the year old pine forest stand (*Pinus sylvestris* L.) with low (7 m) distorted canopies and inclined trunks [38, 40]. The *Vu-Bp* of forest stands is of natural origin, the *En-P* formation is the result of artificial afforestation. Choosing the researched plots the first were taken into consideration the natural resources among them the situation the level of ground water.

Sampling and analytical procedure

Measurement of frequency, density, biomass and net primary production (NPP) of the over-ground part of the *Vaccinium vitis-idaea* and *Vaccinium myrtillus* under-shrubs was performed in July and August 2005 applying the Traczyk's method [51]. In the years 2002–2005, systematic measurement of concentration of nitrogen and phosphorous compounds in leaves, stems and berry fruit was performed. The plant samples were taken

from several sites of each research area; then, they were combined, taking into consideration the species diversity. Plant samples were taken several times during four vegetation seasons (2002–2005). After having transported them to the laboratory, the plant material was cleaned of the mineral particles of the soil, separated into individual species, leaves were separated from stems and fruit. After initial preparation, the plants were dried to a solid mass at the temperature of 65°C, which was then homogenized in a mill. T-N was determined by Kjedhal's method after mineralization in the mixture of H₂SO₄ and H₂O₂ [11]. Organic carbon was determined by Alten's method. N-NH₄⁺ and N-NO₃⁻ were determined spectrophotometricaly (UV-VIS 1202, Shimadzu, Japan) with Nessler's reagent and sodium salicylate, respectively. Both T-P and P-PO₄³⁻ were determined spectrophotometricaly according to molybdate method with ascorbic acid as reducing agent (T-P after mineralization in the mixture of H₂SO₄ and H₂O₂). Both inorganic nitrogen and phosphorus were determined after extraction with 1% K₂SO₄ [33]. The limit of detection and quantification of the method depend on the purity of the reagents used. In the case of spectrophotometric determinations the calibration solutions were prepared basing on Merck standards with the nominal PO₄³⁻, NO₃⁻ and NH₄⁺ concentrations as follows: $1002 \pm 5 \text{ mg/dm}^3$, $1004 \pm 2 \text{ mg/dm}^3$ and $1001 \pm 2 \text{ mg/dm}^3$. The limit of quantification for PO_4^{3-} , NO_5^{-} and NH_4^{+} was 0.01 mg/dm³, 0.02 mg/dm³ and 0.005 mg/dm³, respectively. The QA/QC ratio was carried out by analyzing field samples fortified with the analytes of interest. The repeatability of methodology calculated according to the formulas presented by Konieczka et al. [26] reached $RSD(PO_4^{3-}) = 1.4\%$, $RSD(NO_3^{-}) = 1.6\%$, $RSD(NH_4^{-}) =$ 1.4%, RSD(T-N) = 2.1% and RSD(T-P) = 1.8%.

Other variables (soil-related)

In order to assess possible relation between trophic state of investigated habitats and soil properties focused on total nitrogen and phosphorus abundance in the *Vaccinio uliginosi-Betuletum pubescentis* and *Empetro nigri-Pinetum* were investigated as well (Tab. 1). Among possible soil layers only rooting zones rich in nutrients (AEes in *Vu-Bp* and *En-P*) were evaluated in this study.

	Vaccinio	uliginos	si-Betule	etum pube	escentis	Empetro nigri-Pinetum			
Soil horizon	O (Ol + Ofh)	AEes	Bhfe	С	Otni	O (Ol + Ofh)	AEes	Bhfe	C
Depth [cm]	8-0	0-13	13-41	41-104	104-150	8-0	0-18	18-48	48-150
N [%]	1.06	0.06	0.02	0.03	2.85	1.07	0.03	0.02	0.01
P [%]	0.111	0.007	0.003	0.002	0.206	0.139	0.003	0.002	0.002
C [%]	27.1	0.95	0.24	0.08	36.6	39.1	0.63	0.23	0.006

Table 1. Characteristic of soil properties in the Vaccinio uliginosi-Betuletum pubescentis and Empetro nigri-Pinetum in 2002–2005 [34]

Ol – fresh forest litter subhorizon, Ofh – detritus subhorizon, AEes – albic horizon with humic horizon feature, Bhfe – spodic horizon, C – mother rock, Otni – histic horizon of buried peat soil [25]

RESULTS AND DISCUSSION

The examined forest ecosystems of SNP are characteristic of uneven distribution of examined species of berries on the forest floor. The under-shrubs of bilberry (Vaccinium

myrtillus) have the highest frequency (43%) in the marshy birch wood (*Vu-Bp*), reaching a density of 52.7 sprouts per 1 m^2 and the highest individual increase of 1.015 g (Tab. 2). The net primary production (NPP) of Vaccinium myrtillus under-shrubs in Vu-Bp constituted as much as 534.905 kg/ha (48.68% of the whole production of the ground cover). Vaccinium myrtillus is characteristic of a slightly lower participation in the crowberry coniferous forest (En-P), in which it reaches the frequency of 23%, which constitutes 37.8 sprouts per 1 m². In this complex, it reaches significantly lower individual increase (0.573 g), net primary production (216.594 kg/ha), having only 19.21% participation in the over-ground production of the ground cover. The under-shrubs of the red bilberry (Vaccinium vitis-idaea) have slightly different distribution of frequency in the coastal crowberry coniferous forest (En-P), reaching the frequency of 54% and density of 57.3 sprouts per 1 m². The high frequency does not reflect the size of individual increase. Vaccinium vitis-idaea in the pine coniferous forest complex (En-P) reaches only 0.271 g of average increase and 155.283 kg/ha of net primary production, which constitutes 19.21% of the over-ground production of the ground cover. The research results confirm a thesis that Vaccinium vitis-idaea has the highest cover ratio in the coastal crowberry coniferous forest (*Empetro nigri-Pinetum*), [23]. The under-shrubs of the red bilberry are characteristic of a visibly lower frequency in the complex of marshy birch coniferous forest (Vu-Bp). Their frequency is maintained at the level of 32%, which constitutes 30.6 sprouts per 1 m². Much better development conditions in Vaccinio uliginosi-Betuletum pubescentis make that species reach much higher individual increase (0.370 g) than in *Empetro nigri-Pinetum.* The total net primary production (113.220 kg/ha) is, however, lower than in a pine coniferous forest (*En-P*) due to the lower frequency and density of that species (Tab. 2). The plants of the layer of the ground cover of the pine coniferous forest (*En-P*) reached density of 232.2 sprouts per 1 m^2 of the surface area [35], which is characteristic of dry pine forests [3].

Forest	Species	Frequency	Den of the pl	-	Number	Average individual	Net proc	luctivity
association	species	[%]	on [m²]	[%]	of shoot	growth [Gi], [g]	[kg/ha]	[%]
Ve Da	Vaccinium myrtillus	43	52.7	37.24	527	1.015	534.905	48.68
Vu-Bp	Vaccinium vitis-idaea	32	30.6	21.63	306	0.370	113.220	10.39
En-P	Vaccinium myrtillus	23	37.8	16.3	378	0.573	216.594	26.70
CU-F	Vaccinium vitis-idaea	54	57.3	24.5	573	0.271	155.283	19.21

Table 2. Frequency, density of the plants and net productivity Vaccinium myrtillus and Vaccinium vitis-idaea

The trophic status [16], weather conditions and density as well as frequency of the berry species have big impact on the production yield of the forest ground cover. Relatively low rainfall (579 mm) was a negative factor, which had substantial impact on the limitation of production of ground cover of the examined ecosystems. Substantial lowering of the level of underground water during the vegetation season of 2005 had negative impact on the development and growth of plant cover at SNP, and in consequence on

productivity of berries [37]. The level of underground waters during intensive period of growth of the plants (from June to September) remained on average at the level of -91.3 cm in *Vaccinio uliginosi-Betuletum pubescentis* and -112.7 cm in *Empetro nigri-Pinetum*, therefore being inaccessible for the examined under-shrubs under consideration [35].

According to the research done by Kimsa [23], *Vaccinium vitis-idaea* reaches the highest production of biomass in a mixed forest *Pino Quercetum* (2151.6 kg/ha), and the lowest in *TC* (0.2 kg/ha). The research done by Gerdol [18] indicates that NPP *Vaccinium myrtillus* in *Hyperico richeri-Vaccinietum* remains at the level of 2670 kg/ha and 70 kg/ha in *Empetrum Vaccinietum*. The volume of over-ground net primary production of *Vaccinium vitis-idaea* and *Vaccinium myrtillus* under-shrubs reflects, among others, average volume of ions absorbable by the plants [1].

An average content of examined biogenes in the leaves of bilberry (Vaccinium myrtillus) at the area of the SNP was 1.311% N, 0.102% P and 40.8% C in Vaccinio uliginosi-Betuletum pubescentis (Tab. 3) and 1.159% N, 0.095% P and 38.7% C in Empetro nigri-Pinetum. Higher concentration of N was found in the leaves, and that of P in stems of Vaccinium myrtillus in both examined forest complexes. Bilberry stored in its stem on average 1.023% N and 0.112% P in *Vu-Bp* and 0.914% N and 0.114% P in *En-P*. An average nitrogen content in both species of the examined berries was substantially higher in Vu-Bp than in En-P (Tab. 3), while average content of phosphorus and carbon showed much smaller difference. Higher concentration of the above mentioned biogenes in the berries of the complex of Vaccinio uliginosi-Betuletum pubescentis is the result of much higher content of the above mentioned elements at top genetic levels of such soils (Tab. 1) [35]. It confirms that the regularity of biogenes layout in plant tissues is closely dependent on the soil richness. [32, 41]. In both forest complexes, the content of nitrogen was the highest in the leaves of both species of berries (Tab. 3), and the lowest in stems in the case of red bilberry, and in the fruits in the case of bilberry. Such distinctive relations were not found as to the content of phosphorus. Only in the case of bilberry in both forest complexes, its highest content was found in the stems, and the lowest in the fruits thereof. The stems of the red bilberry contained the lowest volume of phosphorous compounds. A slightly higher concentration of nitrogen (1.75–2.01% N) and phosphorus (0.096–0.153%

Forest	S.mani		N	Р	C			
association	Speci	es	[%]	[%]	[%]	C:N	C:P	N:P
	Vaccinium vitis-idaea	leaves	1.083	0.097	44.70	41.27	460.82	11.16
		stem	0.870	0.083	42.40	48.74	510.84	10.48
V. D.	vitis-idaea	fruit	0.997	0.113	-	-	-	8.82
Vu-Bp	1/	leaves	1.311	0.102	40.80	31.12	400.00	12.85
	Vaccinium	stem	1.023	0.112	44.40	43.40	396.43	9.13
	myrtillus	fruit	0.920	0.076	-	-	-	12.10
		leaves	0.868	0.085	44.70	51.49	525.88	10.21
	Vaccinium	stem	0.734	0.077	40.20	54.77	522.08	9.53
F D	vitis-idaea	fruit	0.887	0.078	-	-	-	11.37
En-P	En-P	leaves	1.159	0.095	38.70	33.39	407.37	12.20
	Vaccinium	stem	0.914	0.114	43.00	47.04	377.19	8.02
	myrtillus	fruit	0.914	0.082	-	-	-	11.15

 Table 3. The selected chemical properties in Vaccinium vitis-idaea and Vaccinium myrtillus (2002–2005), calculated in dry mass

P) in leaves of *Vaccinium myrtillus* was found by Gerdol [18] during research held in Italy than in the forest complexes of SNP. The plant growth is limited especially by concentration of nitrogen and phosphorus in the soil [9, 21, 35].

Concentration of nitrogen and phosphorus in leaves of the red bilberry (Vaccinium vitis-idaea) remained on average at the level of 1.083% N and 0.097% P in Vaccinio uliginosi-Betuletum pubescentis and 0.868% N and 0.085% P in Empetro nigri-Pinetum. An average concentration of examined biogenes in stems of the red bilberry was lower and remained at the level of 0.870% N and 0.083% P in Vu-Bp and 0.734% N and 0.077% P in *En-P* (Tab. 3). Concentration of nitrogen and phosphorus in fruits of the examined berries was higher in Vu-Bp complex than in En-P. In Vaccinio uliginosi-Betuletum pubescentis higher volumes of biogenes were found in Vaccinium vitis-idaea, and in Empetro nigri-*Pinetum* in *Vaccinium myrtillus*. The *Vaccinium vitis-idaea* under-shrubs showed slightly higher concentration of carbon in leaves (44.7% C) than in stem (40.2–42.4% C) in both examined forest complexes. The reverse situation was observed in the case of bilberry. Higher concentration of C as well as P in stems than in leaves both in Vaccinio uliginosi-Betuletum pubescentis and in Empetro nigri-Pinetum (Tab. 3) can be the result of the economic management of such biogenes. It protects the shrubs of the bilberry against the loss of such elements during the period of autumn leaves shedding. Such situation most frequently takes place in poor habitats such as pine coniferous forests.

The dynamics of concentration of N and P in sprouts of the examined berries shows positive correlation of those elements (Figs 2 and 3). The graphs below indicate, that variations of nitrogen and phosphorus during the four examined vegetation seasons are vitally interrelated, which can be confirmed by the values of the Pearsons correlation coefficient. Slightly lower values of R coefficient were reached in the shoots of the berries in *Vaccinio uliginosi-Betuletum pubescentis*. Literature confirms existence of positive correlation between N and P in plants. Positive, important correlation of N and P in the leaves of the trees was evidenced by Pugnaire [41], in shoots of moor grass (*Molinia caerulea*), by Güsewell [21] and Garten [17] in various fragments of plants.

An analysis of quantitative relations between particular elements in the under-shrubs of berries provides valuable information on their nutritional status. The N:P relation remained within the limits of 8.02–12.85 in *Vaccinium myrtillus* and 8.82–11.37 in *Vaccinium vitis-idaea*. In each of the analyzed cases, the N:P ratio was each time higher in leaves than in stems of the berries in examined forest complexes (Tab. 3). According to Zhiguo

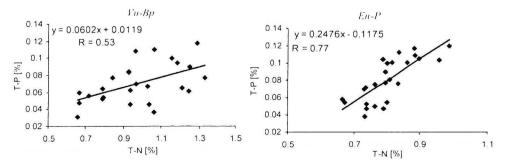


Fig. 2. Relationships between concentration of nitrogen and phosphorus in shoots *Vaccinium vitis-idaea* in V_{tt} -Bp and En-P, R – Pearson's correlation coefficients, p < 0.05, n = 25, R_{evie} = 0.323

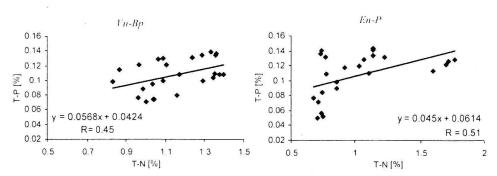


Fig. 3. Relationships between concentration of nitrogen and phosphorus in shoots *Vaccinium myrtillus* in *Vu-Bp* and *En-P*, R – Pearson's correlation coefficients, p < 0.05, n = 25, $R_{rrit} = 0.323$

et al., [56] the maximum growth of plants and maximum supply of nutrients occurs at the N:P relation approximating 9.5. Consequently, the value of the N:P ratio is characteristic for each species [50]. According to Güsewell [21] during the vegetation period it can have the values of 10–20. According to Koerselman and Meuleman [24] the N:P correlation > 16 in *Vaccinium myrtillus* leaves indicates substantial deficit of phosphorus.

The C:N correlation in leaves and stems of berries was between 31.12 and 54.77. However, higher values were reached in *Empetro nigri-Pinetum* than in *Vaccinio uligino-si-Betuletum pubescentis*. According to the data found in literature, the most frequent C:N correlation in plants is between about 5 in algae and over 100 in trees [43]. The values of the C:N correlation in the plant cover of the examined forest complexes at SNP are within the limits of the values provided in literature. As far as the C:P correlation is concerned, the scope of the values was much wider and was between 377.19–525.88 (Tab. 3). Enwezor [14] during the examination of various plants found the values of the C:P correlation within the limit from 112 to 501. This value in plants depends on concentration of the above mentioned elements in soil.

The plants during vegetation season show variable demand for mineral compound of nitrogen and phosphorus. The same species in different vegetation conditions absorbs nutritional ingredients in variable proportions [22]. This diversification is one of the reasons of variable concentration of ammonium nitrate and phosphorous ions in plants. Nitrogen and phosphorus occur in plant tissues mainly in the form of organic complexes, therefore concentration of mineral forms of nitrogen and phosphorus constitutes only minor part of general forms. Mineral forms of nitrogen and phosphorus absorbed by plants are transformed into complex organic compounds.

The concentration of N-NH₄ in *Vaccinium vitis-idaea* has average values from 35.33 mg/100 g dry mass in leaves (CV = 26.35%) to 21.02 mg/100 g d.m. in fruits (CV = 5.42%) (Tab. 4). Slightly higher concentration of those ions was found in *Vaccinium myr-tillus*. leaves and stems. Those values were between 56.74 mg/100 d.m. in *En-P* stems to 15.88 mg/100 g d.m. in fruit. The highest dynamics of concentration of ammonium ions was in *Vaccinium myrtillus* leaves (CV = 52.26% in *Vu-Bp*) and (CV = 47.18% in *En-P*). The concentration of nitrate ions in berry tissues was lower than the content of ammonium ions. The lowest concentration of N-NO₃ was found in *Vaccinium myrtillus* fruits in *En-P* (8.21 mg/100 g d.m., CV = 14.22%). The obtained values of N-NO₃ in examined plant cover are slightly lower from those found in tissues of *Phalaris arundinacea* (26–

[able 4. Average content of nitrogen and phosphorus compounds [mg/100 g d.m.] in *Vaccinium mvriillus* and *Vaccinium vitis-idaea* (2002–2005)

Forest	Species	ies		N-NH	tH ₄			ON-N	rO ³			p-pO ₄	0	
association			Av.	Med.	SD	CV	Av.	Med.	SD	CV	Av.	Med.	SD	C
	Waaninina	leaves	34.10	32.10	8.12	25.11	20.99	20.60	7.05	33.54	23.70	20.10	11.56	48.86
		stem	34.00	29.10	12.17	35.73	15.55	15.30	4.00	25.77	22.40	20.90	11.46	51.06
V., D.,	vitis-iaaea	fruits	24.90	23.80	06.0	3.61	13.97	13.90	I.	T	21.21	21.40	I	1
da-nv	Vaccinium	leaves	40.30	30.40	21.05	52.26	13.97	13.60	8.94	64.00	32.60	27.90	14.75	45.93
	ייח	stem	46.70	43.70	15.15	33.88	16.01	16.70	7.72	48.25	29.50	25.30	9.40	31.81
	myrtutus	fruits	22.50	22.20	1.76	7.83	10.12	10.90	ī	1	16.94	16.90	1	t
	Innenining	leaves	35.33	35.98	9.31	26.35	18.74	17.65	9.07	48.32	21.22	21.33	4.11	19.37
		stem	28.32	29.06	9.00	31.78	13.43	12.55	5.87	43.69	17.28	15.71	6.00	34.72
С ° О	vitis-idaea	fruits	21.02	21.19	1.14	5.42	10.45	10.45	0.78	7.52	18.38	18.43	16.0	4.90
	Warnining	leaves	43.18	48.44	20.37	47.18	15.36	14.87	8.12	52.87	26.26	20.95	14.61	55.64
	ייוו	stem	56.74	53.98	19.77	34.84	24.78	23.58	10.52	42.44	20.91	17.22	10.43	49.88
	summe	fruits	15.88	16.33	3.58	22.54	8.21	8.06	1.17	14.22	15.22	15.24	1.00	6.61

h-Bp - l'accinio uliginosi-Betuletum pubescentis, En-P - Empetro nigri-Pinetum, Av. - average, Mcd. - medians, SD - standard deviation, CV - coefficient of variation

61 mg/100 g d.m.) Golińska and Kozłowski [19]. The highest dynamics of N-NO, was also characteristic of bilberry leaves in both examined forest complexes. The dynamics of nitrate ions (Tab. 4) is closely connected with rainfalls which could have significantly washed out N-NO, from plant tissues [36]. The concentration of phosphorus ions was also maintained at average level with the values from 23.77 mg/100 g d.m. in leaves to 17.28 mg/100 g d.m. in stems of Vaccinium vitis-idaea and from 32.6 mg/100 g d.m. in leaves from 15.22 mg/100 g d.m. in Vaccinium myrtillus fruit.

The concentration of nitrogen and phosphorus in examined species of berries indicated variation during examined vegetation seasons. The largest concentration of nitrogen in leaves and stems of *Vaccinium vitis-idaea* was in summer during their maximum growth (Fig. 4). From August, a gradual decrease of concentration of that biogene both in leaves and stems of red bilberry in both forest complexes was observed.

The lowest volume of nitrogen in plant tissues was found in the autumn months, which is a consequence of lower demand of plants for nitrogen in that period. The largest concentration of phosphorus was found in sprouts of bilberry in June, both in *Vu-Bp* and in *En-P*, and then it gradually decreased by the end of vegetation season (Fig. 5). Similar concentration of nutrients in leaves during vegetation season was described by other researchers [10, 42, 44, 54]. Over both examined forest

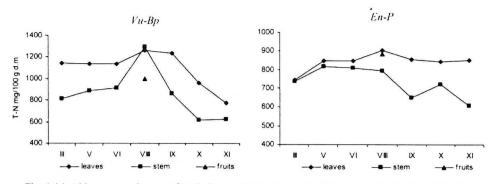


Fig. 4. Monthly average changes of total nitrogen in Vaccinium vitis-idaea shrubs in Vu-Bp and En-P in 2002–2005

areas, much lower concentration of P was found in the autumn season in leaves than in stems. Such status can be a consequence of retranslocation of this element from leaves to stems connected with storage of valuable biogenes in thicker parts of berries [30]. It is the evidence that the bilberry withdrawing biogenes before autumn dropping of leaves behaves as tall trees [31]. Among ions containing nitrogen N-NH₄ dominated in examined species of berries. Ammonium ions exceeded concentration of nitrates by many times (Tab. 5). Similar relations among mineral forms of nitrogen in plant cover were discovered by Andrews *et al.* [2]. In berries of examined forest complexes, mineral forms of nitrogen exceeded phosphates.

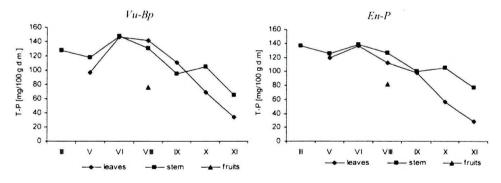


Fig. 5. Monthly average changes of total phosphorus in Vaccinium myrtillus shrubs in Vu-Bp and En-P in 2002–2005

CONCLUSIONS

Forest ecosystems at the Słowiński National Park are characteristic of uneven species of berries on the forest floor. Bilberry under-shrubs (*Vaccinium myrtillus*) have the largest frequency (43%), individual growth 1.015 g and NPP (534,91 kg/ha) in marshy coniferous birch forest (*Vu-Bp*). Under-shrubs of the red bilberry (*Vaccinium vitis-idaea*) had the highest frequency (54%) at the coastal crowberry coniferous forest (*En-P*), reaching at the same time with modest individual growth (0.271 g) much larger net primary pro-

Forest association	Species		<u>N-NH</u> N-NO ₃	$\frac{N-NH_{4}+N-NO_{3}}{P-PO_{4}}$
		leaves	1.62	2.32
	Vaccinium vitis-idaea	stem	2.19	2.21
Vu Da		fruit	1.78	1.83
Vu-Bp		leaves	2.88	1.66
	Vaccinium myrtillus	stem	2.92	2.12
		fruit	2.22	1.92
		leaves	1.88	2.55
	Vaccinium vitis-idaea	stem	2.11	2.42
En-P		fruit	2.01	1.71
En-P		leaves	2.81	2.23
	Vaccinium myrtillus	stem	2.29	3.89
		fruit	1.93	1.58

Table 5. Ratios of soluble nitrogen and phosphorus ions in Vaccinium vitis-idaea and Vaccinium myrtillus (2002–2005)

duction (155.28 kg/ha) than in the marshy coniferous birch forest. Frequency, density, average individual growth and low atmospheric rainfall in 2005 (579 mm) had an impact on reduction of net primary production of the examined berries. The NPP volume of Vaccinium vitis-idaea and Vaccinium myrtillus is also a reflection of average concentration of compounds of nitrogen and phosphorus absorbable by plants. The concentration of nitrogen and phosphorus in leaves of red bilberry (Vaccinium vitis-idaea) was on average at the level of 1.083% N and 0.097% P in Vaccinio uliginosi-Betuletum pubescentis and 0.868% N and 0.085% P in Empetro nigri-Pinetum. An average concentration of biogenes in stems of the red bilberry was slightly lower and remained at the level of 0.870% N and 0.083% P in Vu-Bp and 0.734% N and 0.077% P in En-P. The dynamics of nitrogen and phosphorus in sprouts of the examined species of berries showed positive correlation which can be evidenced by the levels of the correlation of Pearson's coefficients. The concentration of nitrogen and phosphorus in the fruits of examined berries was larger in Vu-Bp complex than in En-P. The N:P relation remained between 8.02–12.85 in Vaccinium myrtillus and 8.82-11.37 in Vaccinium vitis-idaea. In examined forest complexes, each analyzed N:P correlation was each time higher in leaves than in stems of berries.

REFERENCES

- [1] Aerts R., F.S. Chapin III: *The mineral nutrition of wild plants revisited: a reevaluation of processes and patterns*, Advances in Ecological Research, **30**, 1–67 (2000).
- [2] Andrews M., J.I. Sprent, J.A. Raven, P.E. Eady: Relationships between shoot to root ratio, growth and leaf soluble protein concentration of Pisum sativum. Phaseolus vulgaris and Triticum aestivum under different nutrient deficiencies, Plant Cell & Environment, 22, 949–958 (1999).
- [3] Andrzejewska L.: Udział Instytutu Ekologii w badaniach produktywności ekosystemów lądowych w ramach Międzynarodowego Programu Biologicznego (MPB), Kosmos, 54, 1 (262), 75–86 (2004).
- [4] Banaszuk P.: Skład chemiczny biomasy drzewostanu i roślin runa w zbiorowisku boru wilgotnego Vaccinio myrtilli-Pinetum i boru świeżego Peucedano-Pinetum w rezerwacie Szelągówka, Zeszt. Nauk. Polit. Białost., Inż. Środ., 9, 109, 137–142 (1996).
- [5] Biały K.: Wpływ mineralnego odżywiania sosny pospolitej (Pinus silvestris L.) na jej wzrost w świetle analiz składu chemicznego igiel, AUNC, Biologia, 29, 63, 129–178 (1983).

AGNIESZKA PARZYCH, ZBIGNIEW SOBISZ, JAN TROJANOWSKI

- Binkley D., P. Högberg: Does atmospheric deposition of nitrogen threaten Swedish Forests?, For. Ecol. Manage., 92, 119–152 (1997).
- [7] Burg J. van den: Foliar analysis for determination of tree nutrient status a Compilation of literature data. 2. Literature 1985–1989, "De Dorschkamp", Institute for Forestry and Urban Ecology, Wageningen, The Netherlands, Rapport 591 (1990).
- Cairns M.A., S. Brown, E.H. Helmer, G.A. Baumgardner: *Root biomass allocation in the world's upland forests*, Oecologia, 111, 1–11 (1997).
- [9] Chapin F.S. III: *The mineral nutrition of wild plants*, Annual Review of Ecology and Systematic, 11, 233–260 (1980).
- [10] Chapin F.S. III, R.A. Kedrowski: Seasonal changes of nitrogen and phosphorus fractions in autumn retranslocation in evergreen and deciduous Taiga trees, Ecology, 64, 2, 376–391 (1983).
- [11] C.M.A. del I.N.E.A.: Determinaciones analiticas en suelo. Normalización de métodos. I. pH. materia orgánica y nitrógeno, Anal Edafologia Agronómica, 32, 1153–1172 (1973).
- [12] Compton J.E., D.W. Cole: *Phosphorus cycling and soil P fractions in Douglas-fir and red alder stands*, For. Ecol. Manage., **110**, 101–112 (1998).
- [13] Curtin D., G. Wen: Organic matter fractions contributing to soil nitrogen. mineralization potential, Soil Sci. Am. J., 63, 410–415 (1999).
- [14] Enwezor W.O.: *The mineralization of nitrogen and phosphorus in organic material of varying C:N and C:P ratios*, Plant and Soil, **44**,(1), 237–240 (1976).
- [15] Falińska K.: Dynamika sezonowa runa zbiorowisk leśnych Białowieskiego Parku Narodowego, Phytocoenosis, 21, 1–120 (1973).
- [16] Falińska K.: Ekologia roślin, PWN, Warszawa 2004.
- [17] Garten C.T.: Correlations between concentrations of elements in plants, Nature, 261, 686–688 (1976).
- [18] Gerdol R.: Growth performance of two deciduous Vaccinium species in relation on nutrient status in a subalpine heath, Flora, 200, 168–174 (2005)
- [19] Golińska B., S. Kozłowski: Zmienność w występowaniu skladników organicznych i mineralnych w Phalaris arundinacea, Ann. UMCS, Sec. E, 61, 353–360 (2006).
- [20] Gugnacka-Fiedor W.: Zmienność morfologiczna i chemiczna europejskich gatunków rodzaju Vaccinium L., Rozprawy UMK, Toruń 1994.
- [21] Güsewell S.: N:P ratios in terrestrial plants: variation and functional significance, New Phytologist, 164, 243–266 (2004).
- [22] Kabata-Pendias Λ., II. Pendias: Biogeochemia pierwiastków śladowych, PWN, Warszawa 1993.
- [23] Kimsa T.: Seasonal dynamics of biomass and the production of the herb layer in selected pinewood communities in central Roztocze. I Above ground parts of plants, Ekol. Pol., 28, 3, 367–392 (1980).
- [24] Koerselman W., A.F.M. Meuleman; *The vegetation N:P ratio: a new tool o detect the nature of nature limitation*, J. Appl. Ecol., 33, 1441–1450 (1996).
- [25] Konecka-Betley K., D. Czępinska-Kamińska, E. Janowska: Systematyka i kartografia gleb, Wydawnictwo SGGW, Warszawa 1999.
- [26] Konieczka P., J. Namieśnik, B. Zygmunt, E. Bulska, A. Świtaj, N. Zawadka, A. Naganowska, E. Kremer, M. Rompa: *Quality assessment and quality control of analytical results—QA/QC*, Centre of Excellence in Environment Analysis and Monitoring, Gdańsk 2004.
- [27] Kwiatkowska A.: Możliwości oceny stanu odżywiania i potrzeb nawozowych drzewostanów sosnowych na podstawie analiz składu chemicznego wybranych roślin runa, Acta Universitatis Nicolai Copernici, Biologia 32, Nauki Mat.-Przyr., 69, 139–166 (1988).
- [28] Łaska G.: Ekologiczno-siedliskowe uwarunkowania przemian grądowych zbiorowisk zastępczych, III Zmienność opadu organicznego i ściólek grądowych zbiorowiskach zastępczych, Zesz. Nauk. Polit. Białost., Inż. Środ., 10, 116, 60–74 (1998).
- [29] Malzahn E.: Igly sosny zwyczajnej jako bioindykator zagrożeń środowiska leśnego Puszczy Białowieskiej, Biuletyn Monitoringu Przyrody, 1 (3) (2002).
- [30] Moszyńska B.: Ecology of Vaccinium myrtillus in pine forests, Pol. Ecol. Stud., 9, 4, 565–643 (1983).
- [31] Nambiar S.E.K., D.N. Fife: *Nutrient retranslocation in temperate conifers*, Tree Physiol., **1-2**, 185–207 (1991).
- [32] Ollinger S.V., M.L. Smith, M.E. Martin, R.A. Hallett, C.L. Goodale, J.D. Aber: Regional variation in foliar chemistry and N cycling among forest of diverse history and composition, Ecology, 83, 339–355 (2002).
- [33] Ostrowska A., S. Gawliński, Z. Szczubiałka: Metody analizy i oceny gleb i roślin. Katalog, Instytut Ochrony Środowiska, Warszawa 1991.
- [34] Ostrowska A., G. Porębska: *Skład chemiczny roślin, jego interpretacja i wykorzystanie w ochronie środowiska*, Instytut Ochrony Środowiska, Warszawa 2002.

- [35] Parzych A.: Dynamika koncentracji związków azotu i fosforu w dwóch odmiennych ekosystemach leśnych Słowińskiego Parku Narodowego, (mscr) Akademia Pomorska, Słupsk 2008.
- [36] Parzych A., A. Astel, J. Trojanowski; Fluxes of biogenic substances in precipitation and througfall in woodland ecosystems of the Slowiński National Park, Archives of Environmental Protection, 34, 2, 13–24 (2008).
- [37] Parzych A., J. Trojanowski; Biogenic substances versus the level of ground waters in chosen woodland ecosystems of the Slowiński National Park, Ann. Pol. Chem. Soc., 423–426 (2007).
- [38] Plan Ochrony Słowińskiego Parku Narodowego, Operat Ochrony Ekosystemów Leśnych na lata 2002– 2021, t. VIII, opis ogólny, t. 9/1, opis taksacyjny lasu – Obręb Lądowy Oddziały 1–63, Jeleniogórskie Biuro Planowania i Projektowania (2003).
- [39] Pokojska U.: Adsorpcja i wymiana kationów w próchnicach leśnych, Rozprawy UMK, Toruń 1992.
- [40] Prajs B., Z. Sobisz, W. Antkowiak: Outdoor workshop at the blue trial of the Slowiński National Park a method of environmental education, [in:] E. Fleszar (ed.), Sustainable Development, Szczecin 2005, pp. 150–156.
- [41] Pugnaire F.I.: Variability of inorganic nutrient concentrations in leaves, New Phytologist, **150**, 499–507 (2001).
- [42] Pugnaire F.I, F.S. Chapin III: Controls over nutrient resorption from leaves of evergreen Mediterranean species, Ecology, 74, 124–129 (1993).
- [43] Raven J.A., L.L. Handley, M. Andrews: Global aspects of C/N interactions determining plant-environment interactions, J. Exp. Bot., 55, 11–25 (2004).
- [44] Santa Regina L, T. Tarazona: Nutrient cycling in a natural beech forest and adjacent planted pine in northern Spain, Forestry, 74(1), 11–28 (2001).
- [45] Starck Z.: Różnorodne funkcje węgla i azotu w roślinach, Kosmos, 55, 2-3 243–257, 271–272 (2006).
- [46] Stefan K., K. Gabler: Connections between climatic conditions and the nutritional statues of spruce needles determined from the Australian bio-indicator grid, Environ Sci. & Pollut. Res., Special Issue, 1, 59–62 (1998).
- [47] Szczubiałka Z.: Zawartość azotu i składników mineralnych w iglach jako podstawa oceny stanu zaopatrzenia sosny zwyczajnej (Pinus silvestris L.) w składniki pokarmowe, (mscr) Instytut Badawczy Leśnictwa, Warszawa 1981.
- [48] Tate R.T.: Soil organic matter: biological and ecological effects, J. Wiley and Sons, New York 1987.
- [49] Tilman D.: Plant strategies and the Dynamics and Structure of Plant Communities, Princeton University Press, Princeton, NJ, 1988.
- [50] Townsend A.R., C.C. Cleveland, G.P. Asner, M.M.C. Bustamante: Controls over foliar N:P ratios in tropical rain forest, Ecology, 107–118 (2006).
- [51] Traczyk T.: Studies on herb layer production estimate and the size of plant fall, Ekol. Pol., 15, 47, 837– 867 (1967).
- [52] Vitousek P.M., R.W. Howarth: Nitrogen limitation on land and in the sea: how can it occur?, Biogeochemistry, 13, 87–115 (1991).
- [53] Wachowska-Serwatka K.: Sezonowe zmiany azotu i składników mineralnych w ściólce, w glebie i w roślinach lasu mieszanego Rezerwatu Lubsza, Acta Univ. Wrat., 48, Prace Bot., VII, 71–130 (1966).
- [54] Wachowska-Serwatka K., A. Marczonek: Azot i składniki mineralne w liściach drzew i roślin zielnych w rezerwacie Leśna Woda, Acta Univ. Wrat., 64, Prace Bot., IX, 109–128 (1968).
- [55] Wachowska-Serwatka K., A. Marczonek: Sezonowe zmiany skladników mineralnych w liściach drzew i roślin zielnych w rezerwacie Kamień Śląski, Acta Univ. Wrat., 116, Prace Bot., XI, 107–119 (1970).
- [56] Zhiguo X., Y. Baixing, Y. He, S. Changchum: Nutrient limitation and wetland botanical diversity in northeast China: can fertilization influence on species richness?, Soil Science, 172(1), 86–93 (2007).

Received: April 15, 2009; accepted: December 2, 2009.

ZMIENNOŚĆ KONCENTRACJI AZOTU I FOSFORU ORAZ PRODUKCJA PIERWOTNA NETTO VACCINIUM VITIS-IDAEA L. AND VACCINIUM MYRTILLUS L. W WYBRANYCH EKOSYSTEMACH LEŚNYCH SŁOWIŃSKIEGO PARKU NARODOWEGO

Vaccinio uliginosi-Betuletum pubescentis i Empetro nigri-Pinetum charakteryzują się zróżnicowaną frekwencja i zagęszczeniem Vaccinium vitis-idaea L. i Vaccinium myrtillus L. na dnie lasu. Badane krzewinki borówek wykazują różnice w zawartości związków azotowych i fosforowych oraz wielkości nadziemnej produkcji pierwotnej netto. Średnia zawartość badanych biogenów w liściach borówki czarnej (Vaccinium myrtillus) na

AGNIESZKA PARZYCH, ZBIGNIEW SOBISZ, JAN TROJANOWSKI

terenie Słowińskiego Parku Narodowego wynosiła 1,311% N, 0,102% P i 40,8% C w Vaccinio uliginosi-Betuletum pubescentis oraz 1,159% N, 0,095% P i 38,7% C w Empetro nigri-Pinetum. Zawartość azotu, fosforu i węgla w liściach borówki brusznicy (Vaccinium vitis-idaea) wynosiła: 1,083% N, 0,097% P i 44,70% C w Vaccinio uliginosi-Betuletum pubescentis oraz 0,868% N, 0,085% P i 44,70% C w Empetro nigri-Pinetum. Zmienna koncentracja azotu i fosforu w pędach badanych gatunków borówek wykazuje dodatnią korelację tych pierwiastków. Nadziemna produkcja pierwotna netto Vaccinium myrtillus wynosi 534,905 kg/ha w Vaccinio uliginosi-Betuletum pubescentis oraz 216,594 kg/ha w nadmorskim borze bażynowym. Vaccinium vitis-idaea w Empetro nigri-Pinetum osiaga 155,283 kg/ha produkcji pierwotnej netto oraz jedynie 113,220 kg/ha w Vaccinio uliginosi-Betuletum pubescentis.